

Basic Instruments

Focus more on characterization and less on synchronization

July 2023 - October 2023



Table of Contents

3	Spotlight	
4	Special Offers and Events	
5	Pathwave Benchvue Software	
6	Oscilloscopes	
9	Data Acquisition / Switch Units	
12	Digital Multimeters	
15	DC Power Supplies	
21	Source Measure Units	
23	Electronic Loads	
24	Waveform Generators	Three years of
25	Signal Generators	KeysightCare Technical
26	Signal Analyzers	Support included on all Basic Instruments
27	Vector Network Analyzers	● PAGE 31
28	Fieldfox Handheld Analyzers	
30	Keysight Streamline Series / USB Ins	struments
31	KeysightCare	

Focus More on Characterization and **Less on Synchronization**

As devices, modules, and integrated circuits (ICs) become more highly integrated, the number of ports you need to test increases dramatically. More ports to test increases DC and dynamic measurement diversity, which in turn drives the need for additional precision power-supply channels and instruments such as pulsers and digitizers. Adding dozens of channels to your test bench is not a scalable solution. Synchronizing multiple test instruments and ensuring efficient footprint allocations, sufficient test coverage, and reduced test time become increasingly important.

The Keysight PZ2100 high-channel density precision source measure unit (SMU) solution offers 20 SMU channels within a 1U full-width rack space - five times better than SMUs of equivalent form factor on the market. This solution, together with the PW9251A PathWave IV Curve Measurement software, integrates your measurement needs across a variety of industry requirements. You can perform synchronous current-voltage (IV) measurements on all 20 SMU channels without programming, and you can review test results immediately using various analysis functions on graphs and tables. By enabling accurate and reliable data acquisition and efficient use of your test systems, the PZ2100 SMU series accelerates research, development, and design verification.

Highest channel density 1U precision SMU in the market

- Five times higher channel density than any SMU of equivalent form factor on the market
- Save valuable rack space with 20 channel / 1U and integrated pulser / digitizer
- Avoid the need for cooling spacers as you upgrade your mainframe stacks
- Five available SMU module options in a flexible, configurable, and upgradable 1U, 4-slot mainframe
- 15 times higher sampling rate than any SMU of equivalent form factor on the market
- Superior performance from static to dynamic measurement with 15 MSa/s sampling rate at 10 µs min pulse width
- Simple integration for multi-channels with single box solution at < 50 ns latency
- PathWave IV Curve Measurement software for quick, programming-free, IV measurements
- **WATCH THE DEMO VIDEO**
- **LEARN MORE ABOUT THE PZ2100**



Limited Time Offers



Save 40% ON INFINIIVISION OSCILLOSCOPES

These power, automotive, and jitter pre-configured bundles are available on the InfiniiVision 3000G, 4000, and 6000 X-Series oscilloscopes.

You can get an InfiniiVision oscilloscope for 20% off + a free InfiniiVision oscilloscope software package to save up to 40% on qualifying purchases.



Save 10%

Save up to 20% on essential RF signal analyzer and signal generator bundles.

Keysight offers two types of value bundles for Keysight E36150 Series DC bench power supply.



Purchase any qualifying A-Series FieldFox Handheld Analyzer and get two of our most popular software options for free.



Instrument Control **Software Applications**

TECHNICAL OVERVIEW

- Connect and control multiple instruments simultaneously.
- Save time with automated test sequences with no programming.
- Analyze, record results, visualize, and export data in multiple formats.




Model	Model PathWave BenchVue Basic		PathWave BenchVue Complete Control Collection
Pricing	Pricing Free		Paid
Licensing	Licensing No license required		License required
Version	Previous version	Latest version	Latest version
Instrument Support	Individual instruments	Individual instruments	All instrument families and models
KeysightCare Support	Not available	Available	Available
	Download	Get a Quote >	Get a Quote>

I Did It on BenchVue

Join us here for weekly tips and tricks, how-to videos, interactive product tours, and free software trials. Discover how PathWave BenchVue saves you time by automating your testing.

Learn all you need to know - connecting and controlling your instruments, creating automated test sequences without programming, time and frequency domain analysis, creating multi-tone signals, battery run-down tests, automated I²C protocol testing, and more — in a few minutes.







InfiniiVision Oscilloscopes

- Experience up to 1,000,000 waveforms / second update rate.
- Get MegaZoom IV and measure with uncompromised, responsive smart memory.
- Test using multiple instrument functionality.
- Expand your platform with upgradable bandwidth, a mixed-signal oscilloscope (MSO), serial analysis, and a built-in waveform function generator.



Get more functionality with available software packages

	Automobile	Aerospace & Defense	Embedded	Power	USB	Ultimate Bundle
1000X	Standard (DSOX)	NA	Standard	NA	NA	NA
2000X	D2000AUTB	NA	D2000GENB	NA	NA	D2000BDLB
3000X	D3000AUTB	D3000AERB	D3000GENB	D3000PWRB	D3000USBB	D3000BDLB
4000X	D4000AUTB	D4000AERB	D4000GENB	D4000PWRB	D4000USBB	D4000BDLB
6000X	D6000AUTB	D6000AERB	D6000GENB	D6000PWRB	D6000USBB	D6000BDLB

Save 25% on infinitivision application bundles



Save 40% on infinitvision oscilloscopes



Model	1000 X-Series	2000 X-Series	3000G X-Series	4000 X-Series	6000 X-Series	Infiniium EXR-Series
	Professional- level capabilities in an entry-level oscilloscope	Entry-level with more capabilities	Advanced capabilities simplified	Everything the 3000G has plus see more of your signal	Dive deeper and analyze more signal detail	Engineered for power and high- speed analysis
Description	 Protocol analysis Bode plots Fast Fourier transform (FFT) 	 Serial bus options Mixed-signal oscilloscope options 	 Advanced math Standard embedded software ² Waveform and measurement histograms ² 	 Higher bandwidth Larger touch screen Up to four active probes 	 Voice control Advanced jitter analysis, time interval error plots, histograms, and eye diagrams 	 Extra large touch screen Advanced Fault Hunter debugging software Multiscope capability
Bandwidth	50 MHz to 200 MHz	70 MHz to 200 MHz	100 MHz to 1 GHz	200 MHz to 1.5 GHz	1 GHz to 6 GHz	500 MHz to 6 GHz
Channels (analog + digital)	2, 4	2, 2+8, 4, 4+8		2, 2+16, 4, 4+16		4, 4+16, 8, 8+16
Sample rate	Up to 2	GSa/s	Up to 5	5 GSa/s	Up to 20 GSa/s	Up to 16 GSa/s
Memory depth	Up to 2 Mpts and segmented memory standard	Up to 1 Mpts and segmented memory standard	Up to 4 Mpts	and segmented mei	mory standard	Up to 3.2 Gpts and segmented memory standard
Waveform update rate	> 200,000 wfms/s	> 200,000 wfms/s	>1,000,00	00 wfms/s	> 450,000 wfms/s	> 200,000 wfms/s
Display	7-inch	8.5-inch	8.5-inch capacitive touch screen	12.1-inch capacitive touch screen	12.1-inch capacitive multi-touch screen	15.6-inch capacitive touchscreen
Built-in instruments	20-MHz function generator, 5-digit counter, frequency response analyzer ¹	20-MHz function generator, 5-digit counter ¹	20-MHz AWG, 8-digit counter, frequency response analyzer ¹	Dual 20-MHz AWG, 5-digit counter, and frequency response analyzer ¹	Dual 20-MHz AWG, 10-digit counter, and frequency response analyzer ¹	50 MHz AWG and frequency response analyzer, 10-digit counter, DVM, and protocol analyzers
Service and support		3-year warrant	y and 3-year Keysigl	htCare Technical Su	pport included	
	DATA SHEET	DATA SHEET	DATA SHEET	DATA SHEET	DATA SHEET	DATA SHEET
	Get a Quote >	Get a Quote >	Get a Quote >	Get a Quote >	Get a Quote >	Get a Quote>

- 1 All X-Series models have a built-in protocol analyzer and 3-digit digital voltmeter (DVM)
- 2 Only standard on the 3000G X-Series models

Featured Resource

5 Mistakes People Make When **Getting a Low-Cost Scope**

Choosing the right oscilloscope is a difficult task, especially if you're on a budget. You want to make the best decision for your needs while saving money and maintaining quality.

Avoid five common mistakes people make when selecting a low-cost oscilloscope so you — and your wallet — are happy with your decision.







DAQ970A and DAQ973A Data **Acquisition System**

Get the next-generation Keysight data acquisition (DAQ) system with a three-slot mainframe and your choice of nine plug-in modules. Interface with the DAQ using BenchVue DAQ software, the intuitive graphical front panel with taskoriented, self-guiding menus, or a web browser.

- Features an advanced 6.5-digit internal DMM with improved accuracy and faster measurement speed (50,000 readings / second) to sample more signals.
- Measures very low current ranges (1 µA DC and 100 µA AC) and higher resistance range (1,000 M Ω).
- Compensates using new auto-calibration for internal drifts caused by time and temperature changes.
- Comes with additional GPIB for the DAQ973A; easy connectivity to your PC with LAN and USB.
- Code compatible with Keysight 34970A / 34972A.
- Each module updated with improved switching speeds and accuracies.
- Fast Keysight DAQM900A solid-state multiplexer with scan rate speed of up to 450 channels / second.
- New Keysight DAQM909A 4-channel simultaneous sampling digitizer module with a sampling rate of up to 800 kSa / second.





DAQ970A/73A Modules	Description	Key specifications	
DAQM900A	20-channel solid-state multiplexer	Up to 450 ch/s, 2 / 4 wire, up to 120 V	Get a Quote >
DAQM901A	20-channel multiplexer plus 2 current channels	Armature 2 / 4 wire, 80 ch/s, up to 300 V, 1 A	Get a Quote >
DAQM902A	16-channel high-speed multiplexer	Reed 2 / 4 wire, 250 ch/s, up to 300 V, 50 mA	Get a Quote >
DAQM903A	20-channel actuator / GP switch	SPDT / Form C, 120 ch/s, up to 300 V, 1 A	Get a Quote >
DAQM904A	4 x 8 two wire matrix switch	Armature 2-wire, 120 ch/s, up to 300 V, 1 A	Get a Quote >
DAQM905A	2 GHz, dual 4-channel, RF mux, 50Ω	SWR 1.4 @ 2 GHz, 60 ch/s up to 42 V, 0.7 A	Get a Quote >
DAQM907A	Multifunction module	 Two 16-bit digital I/O ports, up to 42 V, 400 mA 26-bit 100 kHz event counter, up to 42 Vpk Two analog outputs, up to ± 12 V (voltage mode), ± 24 mA (current mode) 	Get a Quote >
DAQM908A	40-channel single-ended multiplexer	Common low (without 4-wire measurements) 80 ch/s, up to 300 V, 1 A	Get a Quote>
DAQM909A	4-channel simultaneous sampling digitizer	Differential inputs, up to 800 kSa/s sampling rate, 24-bit resolution	Get a Quote >



Featured Resource

4 Considerations for **Data Acquisition Systems**

There is a growing trend across all industries to design feature-rich products. However, you know that the more features added, the more complex the test development becomes.

Explore four considerations for a DAQ that will help you develop a test system optimized for speed and accuracy.







Truevolt Digital Multimeters

- 6.5- and 7.5-digit performance
- Graphical capabilities such as bar, trend, histogram and histogram charts
- Measure very low current, 1 µA range with pA resolution, enabling measurements on very low power devices
- Auto-calibration to compensate for temperature drift to maintain measurement accuracy
- Basic measurements such as DCV, ACV, DCI, ACI, 2- and 4-wire resistance, frequency, period, continuity, diode, temperature, and capacitance

Model	Description	Digits of resolution	Max reading rate at 4½ digits (RDGS/S)	Built-in PC interfaces	Service and support
34460A	Display DMM results in histogram, bar, and trend charts on color graphical display	6.5	300	USB; optional GPIB, LAN	
34461A	for easy monitoring and to speed up statistical analysis	6.5	1,000	USB, LAN; optional GPIB	3-year warranty and 3-year KeysightCare
34465A	Comes with a digitizer and advanced triggering capability so you can make	6.5	50.000	USB, LAN;	Technical Support included
34470A	more measurements with higher speed, better accuracy, and more memory	7.5	50,000	optional GPIB	



3458A Digital Multimeter, 8.5-Digit

- Get 8.5-digits resolution and 0.1 ppm transfer accuracy.
- Perform accurate measurements with 8 ppm (0.0008%) 1-year DCV accuracy (4 ppm with option).
- Experience a maximum reading rate of 100,000 readings / second.
- Execute measurements that include DC and AC voltage, DC and AC current.
- Measure using 2- and 4-wire resistance, frequency, and period.
- Use the 148K reading memory for prolonged data logging (now comes standard).
- RoHS compliant.
- 3-year warranty and 3-year KeysightCare Technical Support included.





Featured Resource

Solving for Common Low Resistance Measurement Accuracy Issues

A 4-wire measurement method is the most accurate method to measure small resistances, especially in ranges below 100 ohms. The 4-wire method eliminates measurement errors that long leads and switches introduce in your test setups. The method is also very useful when you need to monitor for accurate and precise temperature changes. This solution brief will examine various applications that require a 4-wire measurement approach and help you make an informed decision for your testing needs.







N6700 Modular Power System

N6700: DC power supply — ideal for automated test systems.

- Small 1U mainframe (400, 600, 1200 W) holds up to four output modules.
- Over 35 programmable DC modules offer unique capabilities, performance, voltage, and current combinations.
- Multiple DC electronic load modules, 100 and 200 W, allow current to be sourced and sinked in the same mainframe.
- 3-year warranty and 3-year KeysightCare Technical Support included



N6705C: DC power analyzer — deep insight without a complex test system.

- Holds and uses up to four N6700 Series modules (600 W total).
- Integrates digital multimeter (DMM), oscilloscope, arb, and data logger capabilities.
- Characterizes and improves battery run time with a source / measure unit (SMU) and BV9200B analysis software.
- 3-year warranty and 3-year KeysightCare Technical Support included.









E36300 Series Triple-Output DC Power Supplies



- Large display with voltages and currents for all three outputs
- Accurate programming / readback as low as 0.03%
- Low output ripple and noise less than 2 mVpp / 350 uVrms
- Precise data logging plus output sequencing and coupling
- Convenient front and rear output terminals
- Color-coded outputs and individual knobs for voltage and current
- LAN (LXI Core), USB, and GPIB (optional)

Model	E36311A			E36312A		E36313A			
	Economy model			Most popular			Twice the current		
Power	80 W			80 W 80 W			160 W		
Channels	1	2	3	1	2	3	1	2	3
DC output	0 to 6 V	0 to +25 V	0 to -25 V	0 to 6 V	0 to 25 V	0 to 25 V	0 to 6 V	0 to 25 V	0 to 25 V
Rating (0 to 40 °C)	0 to 5 A	0 to 1 A	0 to 1 A	0 to 5 A	0 to 1 A	0 to 1 A	0 to 10 A	0 to 2 A	0 to 2 A
Service and support		3-	year warranty	y and 3-year	KeysightCare	Technical Su	pport includ	ed	
		Get a Quote>		Get a Quote >		Get a Quote >			







E36200 Series DC Power Supplies

- Single or dual outputs; easily combine the dual outputs into a single output with 400 W
- Auto-parallel the Keysight E36233A 400 W autoranging dual output power supply to create a single 40 A (30 V) output
- Auto-series the E36233A to create a single 120 V (10A) output
- Programming / readback accuracy as low as 0.03%
- Output ripple and noise < 350 μVrms
- Data logging plus output sequencing and coupling
- Front and rear output terminals
- Color-coded outputs and individual knobs for voltage and current
- LAN, USB, and GPIB (optional)

Model	E36231A		E36232A		E36233A		E36234A				
Power	200) W	200) W	400 W		400 W				
Channels	1		1		1		1 1 2		2	1	2
DC output Rating (0 to 40 °C)	0 to 30 V	0 to 20 A	0 to 60 V	0 to 10 A	0 to 30 V	0 to 20 A	0 to 60 V	O to 10 A			
Service and support	3-year warranty and 3-year KeysightCare Technical Support included										
	Get a Quote >		Get a Quote >		Get a Quote >		Get a Quote >				





E36150 Series Autoranging Benchtop Power Supplies

- Peak power that handles up to three times the maximum power rating to accommodate start-up power surge requirements from electromechanical and high capacitance devices under test
- High performance with precise output accuracy, minimal noise, and excellent load / line regulation
- Adjustable slew rate, data logging, voltage and current meter, four-wire remote sensing, LIST output programming, and digital controls
- Comprehensive overvoltage, overcurrent, and overtemperature provide device protection
- Flexible Keysight BV0003B PathWave BenchVue power supply application and test flow automation support
- Inclusive Keysight BV9200B / BV9201B PathWave BenchVue advanced power control and analysis software assistance
- Scalable and upgradable with Keysight Option E36150ADVU for scope view and arbitrary waveform generator (AWG) functions that offer advanced characterization and power simulation
- Adaptable LAN / LXI, USB, and general purpose interface bus (GPIB) (upgrade option) interfaces

Model	E36154A	E36155A				
Output	1					
Power	800 W					
Voltage	0 to 30 V	0 to 60 V				
Current	0 to 80 A	0 to 40 A				
Service and support	3-year warranty and 3-year KeysightCare Technical Support included					
	Get a Quote >	Get a Quote >				





E36731A Battery Emulator and Profiler

Designed to operate with Keysight PathWave BenchVue BV9210/11B battery emulation and test software.

- Use software plus hardware solution to:
 - Profile batteries through charge / discharge to create a unique battery model.
 - Emulate charge states to reduce test time, improve safety, and test repeatability.
 - Automates battery run-down testing to accurately determine battery life.
 - Automates battery cycling to determine aging effects
- Integrates a power supply and an electronic load.
- Power up to 200W, 30V, and 20A.
- Offers a wide dynamic measurement range and measures from microamps to amps.



Featured Resource

4 Ways to Build Your Power **Supply Skills**

Today's designs place higher demands on the systems that power them. You may find that more of your design problems are created by these power systems.

Use these four practical tips to ensure you deliver reliable power during the design phase and get the most out of your power supply.







Precision Source Measure Units (SMUs)

PZ2100 Series High-Channel Density Precision SMU

Solve your design, test, and validation challenges using the PZ2100 SMU solution. Focus more on characterization and less on synchronization with multiple configurable SMU module options for different channel and specification needs. Save valuable test rack space with the highest-density 1U SMU in the market, with up to 20 channels within a 1U full-width rack space.

Model	Ch/Slot	DC output range	Resolution	Pulse capability	Digitizer mode	Digitizing sampling rate
PZ2110A	1 Ch / 2 Slot	210 V / 315 mA	10 fA	315 mA / 20 μs	Yes	1.25 MSa/s
PZ2120A	1 Ch / 1 Slot	60 V / 3.5 A	100 fA	10. 5 A / 50 μs	Yes	1 MSa/s
PZ2121A	1 Ch / 1 Slot	60 V / 3.5 A	100 fA	10.5 A / 10 μs	Yes	15 MSa/s
PZ2130A	5 Ch / 1 Slot	30 V / 500 mA	100 pA	N/A	No	250 kSa/s
PZ2131A	5 Ch / 1 Slot	30 V / 500 mA	10 pA	500 mA / 100 μs	Yes	500 kSa/s





B2900B Series Precision Source Measure Units

This compact benchtop SMUs enable you to quickly take various I-V (current versus voltage) measurements requiring high resolution and accuracy.

B2960B Series Low Noise Power Sources

This benchtop power source are a new generation of power sources offering precision, wide bipolar output ranges, and other innovative features.

Model	Number of channels	Maximum voltage	Maximum current (DC)	Output resolution	Output noise (10 Hz to 20 MHz)	Measurement resolution
B2901BL	1	21 V	1.5 A	5.5 digit	3 mVrms	6.5 digit
B2910BL	1	210 V	1.5 A	5.5 digit	3 mVrms	6.5 digit
B2901B	1	210 V	3.03 A	5.5 digit	3 mVrms	6.5 digit
B2902B	2	210 V	3.03 A	5.5 digit	3 mVrms	6.5 digit
B2911B	1	210 V	3.03 A	6.5 digit	3 mVrms	6.5 digit
B2912B	2	210 V	3.03 A	6.5 digit	3 mVrms	6.5 digit
B2961B	1	210 V	3.03 A	6.5 digit	3 mVrms	4.5 digit
B2962B	2	210 V	3.03 A	6.5 digit	3 mVrms	4.5 digit



EL30000 Series Bench DC Electronic Loads

The Keysight EL30000 Series bench DC electronic loads provide superior performance in a compact bench form factor.

- Test up to 600 W, 1 or 2 inputs.
- Operate in constant current (CC), constant voltage (CV), constant resistance (CR), or constant power (CP) modes.
- Make accurate measurements with excellent programming / feedback accuracy.
- Perform static and dynamic tests.
- View measurements on a 4.3-inch LCD color display.
- Transfer data via USB drive, LAN, USB, or GPIB.

Model	Number of inputs	Input power	DC Input voltage	DC Input current	Service and support	
EL34143A	1	350 W	150 V	60 A	3-year warranty and 3-year KeysightCare	Get a Quote >
EL34243A	2	600 W	150 V	60 A per input, 120 A parallel	Technical Support included	Get a Quote >

Need more power?

See the Keysight E36200 Series and Keysight E36150 Series autoranging power supplies.



- **DATA SHEET**
- **ELECTRONIC LOAD FUNDAMENTALS WHITE PAPER**



33500B and 33600A Series **Trueform Waveform Generators**

- Generate Trueform arbitrary waveforms with high fidelity and less jitter and harmonic distortion.
- Access ease-of-use features, such as modulation, sweep, burst, dual-channel coupling, and IQ baseband signal player.

			Eroguopo:		Arbitrary waveforms				Service
Model	Description	Channels	Frequency range	Pulse	Std/Opt arb	# Bits	Sample rate	Memory/ Channel	and support
33509B 33510B		1 2	20 MHz	20 MHz	Optional	10	160 MSa/s	1 M Standard,	
33511B 33512B	Exclusive Trueform waveform	1 2	ZO WINZ		Standard				
33519B 35520B	technology with < 40 ps 1 jitter and 2 < 0.04% THD.		30 MHz 30 MHz	Optional	16 250	16 M Optional	3-year warranty		
33521B 33522B		1 2	30 MHZ	30 MHz	Standard	MSa/s	MSa/s		and 3-year KeysightCare Technical
33611A 33612A	Exclusive Trueform waveform technology	1 2	80 MHz	80 MHz			660 MSa/s 4 M Standard,	Support included	
33621A 33622A	at higher frequency ranges with < 1 ps jitter < 0.03% THD.	1 2	120 MHz	100 MHz	Standard	Standard 14	1 GSa/s	64 M Optional	



X-Series Signal Generators

The Keysight X-Series creates signals capable of testing your very best devices. From the pure and precise MXG to the cost-effective EXG and general-purpose CXG, the X-Series helps you generate true performance.

	MXG-Analog	EXG-Analog	CXG-Analog	
Model number	N5181B	N5171B	N5166B	
Frequency range	9 kHz to 6 GHz	9 kHz to 6 GHz	9 kHz to 6 GHz	
Maximum output power	+24 dBm	+21 dBm	+18 dBm	
Frequency switching (list mode)	800 µs	800 μs	5 ms	
Level accuracy	±0.6 dB	±0.6 dB	±0.6 dB	
SSB phase noise (1 GHz, 20 kHz offset)	-146 dBc/Hz	-122 dBc/Hz	-119 dBc/Hz	
Harmonics (at 1 GHz)	-35 dBc	-35 dBc	-35 dBc	
Analog modulation	AM, FM, PM, and pulse modulation	AM, FM, PM, and pulse modulation	AM, FM, PM, and pulse modulation	
Digital modulation	N/A	N/A N/A		
Service and support 3-year warranty and 3-year KeysightCare Technica			al Support included	
	DATA SHEET	DATA SHEET	DATA SHEET	
	Get a Quote >	Get a Quote >	Get a Quote >	





Basic Spectrum Analyzers (BSAs)*

The BSAs define value-priced general-purpose instruments up to 20 GHz. You can rely on the BSA for proven testing efficiency, usability, and the flexibility to adapt to new requirements.

Model	N9321C	N9322C	N9323C	N9324C
Frequency	9 kHz to 4 GHz	9 kHz to 7 GHz	1 MHz to 13.6 GHz	1 MHz to 20 GHz
Overall amplitude accuracy	±0.6 dB	±0.6 dB	±0.7 dB	±0.7 dB
DANL at 1 GHz	-152 dBm	-152 dBm	-144 dBm	-144 dBm
Maximum analysis bandwidth	1 MHz	1 MHz	1 MHz	1 MHz
Phase Noise at 1 GHz	-90 dBc / Hz	-90 dBc / Hz	-92 dBc / Hz	-92 dBc / Hz
Service and support	3-year warranty and 3-year KeysightCare Technical Support included			
	DATA SHEET	DATA SHEET	DATA SHEET	DATA SHEET
	Get a Quote >	Get a Quote >	Get a Quote >	Get a Quote >

^{*} From selected distributors only





E5063A ENA Vector Network Analyzer*

- Frequency options to suit your test needs and budget, upgradable at any time
- PCB manufacturing test capability with Option 011
- Support for six languages via softkey and the embedded help manual in English / Simplified Chinese
- Support all Keysight calibration kits, including the Keysight N755xA economy ECal module

ENA Series E5063A

Frequency	100 kHz to 500 M, 1.5, 3, 4.5, 6.5, 8.5, 14 or 18 GHz			
Test port	2-port 50 Ω S-parameter test set			
Dynamic range	117 dB (spec.), 122 dB (typ.)			
Trace noise	0.005 dBrms (spec.), 0.015 dBrms (typ.)			
Source power	-20 to 0 dBm			
Key software capability	Fixture simulator, Time domain analysis/Test Wizard option ¹ , Wireless power transfer analysis ¹ , and Materials measurement ²			
Interface	LAN, USB (front 2, rear 4), USBTMC, GPIB¹, Handler I/O¹			
Service and support	3-year warranty and 3-year KeysightCare Technical Support included			

- 1. Optional capability.
- 2. External software; Keysight N1500A Material Measurement Suite required.
- * From selected distributors only







FieldFox Handheld RF and **Microwave Analyzers**

DATA SHEET **VIEW ALL MODELS**

Carry precision with you

Use an all-in-one combination analyzer that performs cable and antenna testing, vector network analysis, spectrum analysis, signal analysis, and more.

Model	N9913A	N9935A	N9925A	N9918A	N9960A	N9952A
Base model	Combo Analyzer	Spectrum Analyzer	Vector Network Analyzer	Combo Analyzer	Spectrum Analyzer	Combo Analyzer
Maximum frequency	4 GHz	9 GHz	9 GHz	26.5 GHz	32 GHz	50 GHz
DANL at 1 GHz	-155 dBm	-155 dBm	_	-155 dBm	-159 dBm	-159 dBm
Overall spectrum analyzer amplitude accuracy	±0.5 dB	±0.5 dB	_	±0.5 dB	±0.5 dB	±0.5 dB
Output power	Up to 1 dBm	Up to 1 dBm	Up to 1 dBm	Up to 1 dBm	Up to 4 dBm	Up to 4 dBm
Service and support	3-year warranty and 3-year KeysightCare Technical Support included					
	Get a Quote >	Get a Quote >	Get a Quote >	Get a Quote >	Get a Quote >	Get a Quote >

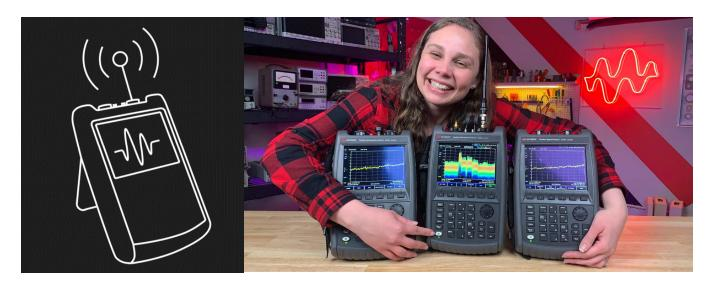


Buy One, Get Two SOFTWARE PROMOTION

FOR A LIMITED TIME, PURCHASE ANY QUALIFYING A-SERIES FIELDFOX HANDHELD ANALYZER AND GET TWO OF OUR MOST POPULAR SOFTWARE OPTIONS FOR FREE.



FieldFox Fox Hunt RF Analysis on the Move



Join our Fox Hunt and track down elusive signals in the RF spectrum.

Embark on a nine-episode adventure filled with entertaining demonstrations and real-life scenarios to learn about the newest methods and tools for RF analysis.

Get a sneak peek of what is in store — tune in now.



Step into the Silence

Join our field trip to the anechoic chamber and discover the power of electromagnetic interference measurements.



Let FieldFox Do the Channel Scanning


Buckle up and join us to experience the Keysight FieldFox channel-scanning mode in action.



Real-Time Spectrum Analysis

Discover the hidden culprit slowing down your Wi-Fi and Bluetooth® connections.

WATCH ALL EPISODES HERE



- Multiple new compact, faceless, USB instruments
- Common technology and measurement capabilities as benchtop and modular instruments
- Perfect for component and subassembly test, R&D labs, and light manufacturing
- Small footprint in size, weight, and power
- Ideal for a rack at 1U high

Vector Network Analyzer (VNA)*

Oscilloscope

Models	P9370A/B, P9371A/B, P9374A/B P9375A/B, P9		P9241A, P9242A, P9243A		
Bandwidth	300 kHz to 26.9 9 kHz to 20 GHz (100 kHz to 44	(P937xB/P938xB)	200 MHz, 500 MHz, and 1 GHz		
Capabilities	 Full 2-port (P937xA/B) a Ability to extend the null Same calibration and m Keysight VNAs 	mber of ports	 2 analog channels 5 GSa/s 1,000,000 wfms/s Zone triggering 6-in-1 instrument: arbitrary waveform generator, frequency response analyzer, digital voltmeter, counter, protocol analyzer 		
Service and support	3-year	warranty and 3-year Keysigl	htCare Technical Support included		
	P397XA DATA SHEET	P93XXB DATA SHEET	DATA SHEET		
	Get a Q	luote >	Get a Quote >		

From selected distributors only



Remove the Barriers to Your Success with KeysightCare

Access to experts

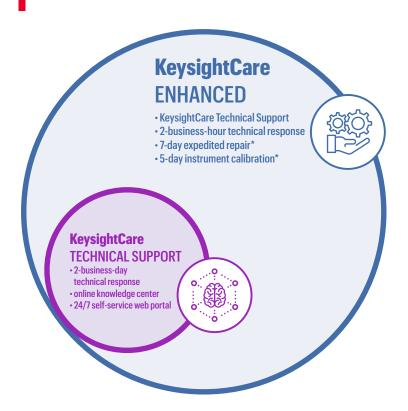
• In addition to your three-year warranty, you will receive three years of KeysightCare Technical Support on all basic instruments in this catalog.

Keysight support

- Receive personalized, proactive, and priority support. Find answers in the knowledge center, manage service requests, and interact with Keysight experts.
- Start here

Lock in price and peak performance

- Extend your peace of mind and eliminate budgetary surprises for up to 5 years with KeysightCare Enhanced. Trust your test results with calibrated in tolerance instruments and accurate measurements. Available in select countries.
- Learn more





excluding shipment and customs processing

Contact us for brand new, refurbished and used KEYSIGHT Equipment



AGS-TECH Inc.

Phone: +1-505-550-6501 and +1-505-565-5102 Fax: +1-505-814-5778

Email: sales@agstech.net Web: http://www.agstech.net

